

MODUL





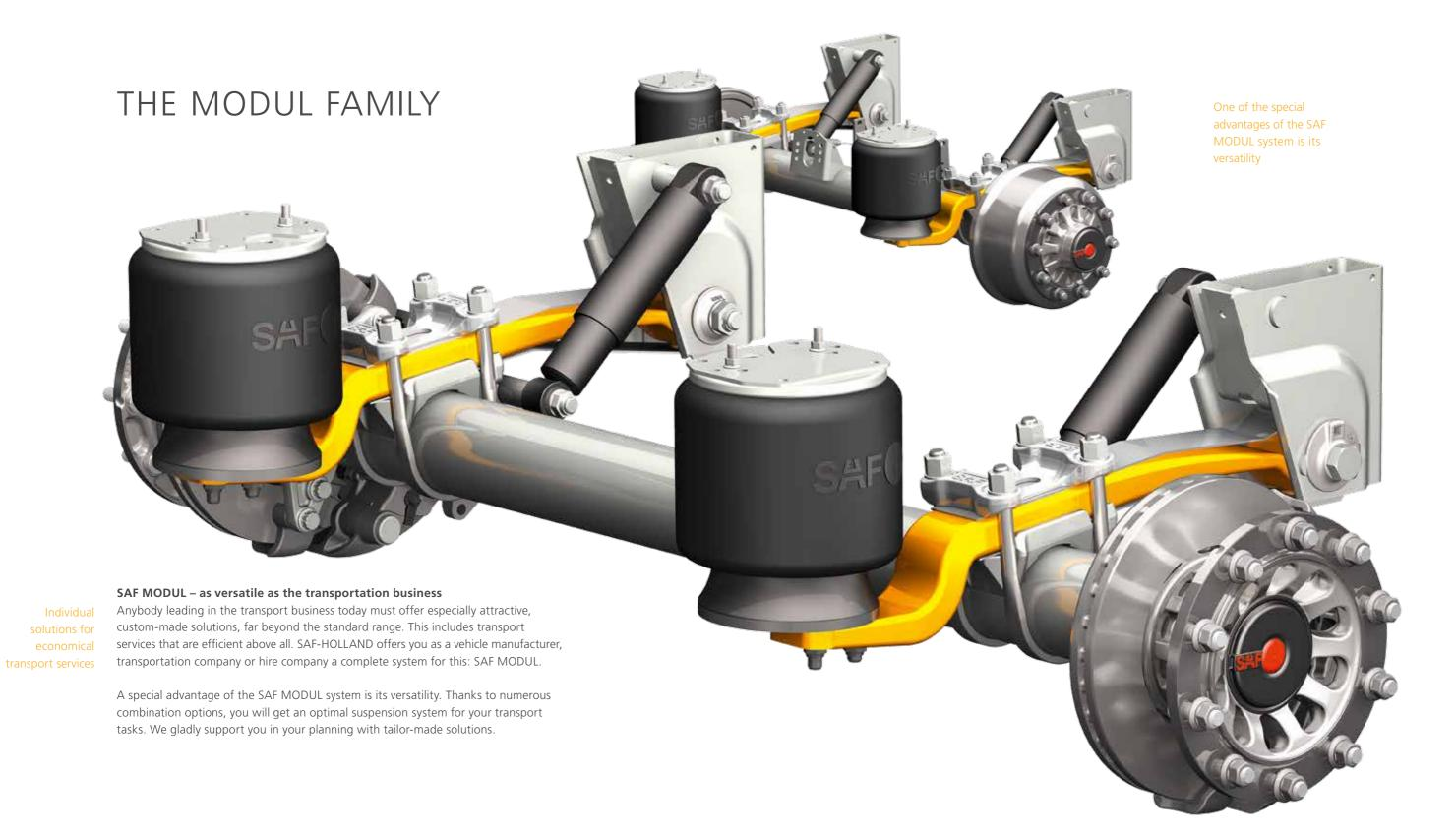












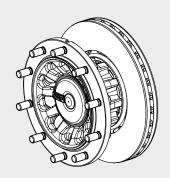
TRAILING ARM UNDER THE AXIF

CRANKED TRAILING ARM OVER THE AXLE

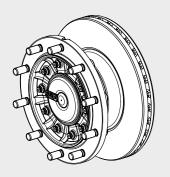
TRAILING ARM OVER THE

EXTENDED SUSPENSION ARM TOLERANCE

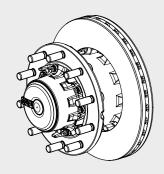
RIGID AXLES (9–12 t axle load)



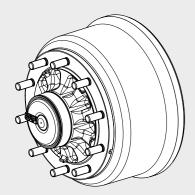
BI series (INTEGRAL head unit) with disc brakes for Single wheels ET120



B series (AirVent head unit) with disc brakes for Single wheels ET120



with disc brakes for Single wheels ETO/twin wheels



S and Z series with drum brakes for Single wheels ETO/twin wheels

WITH DISC BRAKES

Axle version	Single	Offset [mm]	Twin wheels	Axle load up to 105 km/h [t]	Brake size [mm]	Brake	Test log*	Number of teeth of exciter ring	Wheels	
B(I)9-19S	•	120		9	377 x 45	SAF SBS 1918	TDB0870	90	10/280/335/M22x1.5	19.5"/20"/22.5"
B(I)9-19K	•	120		9	377 x 45	KNORR SB6 (ST6)	TDB0605	90	10/280/335/M22x1.5	19.5"/20"/22.5"
SI9-19S	•	0		9	377 x 45	SAF SBS 1918	TDB0870	90	8/220/275/M22x1,5	19.5"/20"/22.5"
319-193	•	0		9	3// X 45	2AL 2B2 1318	1080870	90	10/280/335/M22x1,5	19.5 /20 /22.5
SI9-19K	•	0		9	377 x 45	KNORR SB6 (ST6)	TDB0605	90	8/220/275/M22x1,5	19.5"/20"/22.5"
313 1310		Ŭ		3	3// / 43	KNONN 350 (310)		30	10/280/335/M22x1,5	13.3 720 722.3
ZI9-19S			•	9	377 x 45	SAF SBS 1918	TDB0870 TDB0878	90	8/220/275/M22x1.5	19.5"
ZI9-19K			•	9	377 x 45	KNORR SB6 (ST6)	TDB0606	90	8/220/275/M22x1.5	19.5"
BI10-19S	•	120		10	377 x 45	SAF SBS 1918	TDB0870	90	10/280/335/M22x1.5	19.5"/20"/22.5"
BI10-19K	•	120		10	377 x 45	KNORR SB6 (ST6)	TDB0605	90	10/280/335/M22x1.5	19.5"/20"/22.5"
SI11-19K	•	0		11	377 x 45	KNORR SB6 (ST6)	TDB0605	90	8/220/275/M22x1.5	19.5"
ZI11-19K			•	11	377 x 45	KNORR SB6 (ST6)	TDB0606	90	8/220/275/M22x1.5	19.5"
B(I)9-22S	•	120		9	430 x 45	SAF SBS 2220 (H01)	TDB0843	90	10/280/335/M22x1.5	20"/22.5"
B(I)9-22S01	•	120		9	430 x 45	SAF SBS 2220 (K0)	36102214	90	10/280/335/M22x1.5	20"/22.5"
SI9-22S	•	0		9	430 x 45	SAF SBS 2220 (H01)	TDB0843	90	10/280/335/M22x1.5	20"/22.5"
SI9-22S01	•	0		9	430 x 45	SAF SBS 2220 (K0)	36102214	90	10/280/335/M22x1.5	20"/22.5"
ZI9-22S			•	9	430 x 45	SAF SBS 2220 (H01)	TDB0843	90	10/280/335/M22x1.5	20"/22.5"
ZI9-22S01			•	9	430 x 45	SAF SBS 2220 (K0)	36102214	90	10/280/335/M22x1.5	20"/22.5"
BI10-22S	•	120		10	430 x 45	SAF SBS 2220 (H01)	TDB0843	90	10/280/335/M22x1.5	20"/22.5"
BI10-22S01	•	120		10	430 x 45	SAF SBS 2220 (K0)	36102214	90	10/280/335/M22x1.5	20"/22.5"
SI11-22K11	•	0		11	430 x 45	KNORR SB7 (SK7)	36101814	100	10/280/335/M22x1.5	20"/22.5"
ZI11-22K11			•	11	430 x 45	KNORR SB7 (SK7)	36101814	100	10/280/335/M22x1.5	20"/22.5"
SI12-22K10	•	0		12	430 x 45	KNORR SB7 (SN7)	TDB0590	100	10/280/335/M22x1.5	20"/22.5"
ZI12-22K10			•	12	430 x 45	KNORR SB7 (SN7)	TDB0590	100	10/280/335/M22x1.5	20"/22.5"

Absolutely flexible use and, at the same time, proven 100,000 times – thanks to the pre-set and therefore maintenance-free wheel bearing

technology.

WITH DRUM BRAKES

Axle version	Single	Offset [mm]	Twin wheels	Axle load up to 105 km/h [t]	Brake size [mm]	Brake	Test log*	Number of teeth of exciter ring	Wheels	Tyres	
Z9-3020			•	9	300 x 200	SAF SNK	TDB0487	80	10/175/225/M22x1.5	15"/17.5"	
Z11-3020			•	11	300 x 200	SAF SNK	TDB0487	80	10/175/225/M22x1.5	15"/17.5"	
SKRZ12030S			•	12	300 x 200	SAF SNK	TDB0882	80	10/175/225/M22x1.5	15"/17.5"	
S9-3718	•	0		9	367 x 180	SAF SNK	TDB0459	90	8/220/275/M22x1.5	10 F."	
39-3710		U		9	307 X 100	SAF SIVK	1000459	90	10/280/335/M22x1.5	19.5"	
Z9-3720				9	367 x 200	SAF SNK	TDB0460	90	8/220/275/M22x1.5	19.5"	
29-3720				9	307 X 200	SAF SINK	1000400	90	10/175/225/M22x1.5	15.5	
Z11-3720			•	11	367 x 200	SAF SNK	TDB0460	90	8/220/275/M22x1.5	19.5"	
211-3720				11	307 X 200	SAF SIVK	1000400	90	10/175/225/M22x1.5		
SKRZ12037				12	367 x 200	SAF SNK	TDB0460	90	8/220/275/M22x1.5	19.5"	
3KKZ12U37				12	307 X 200	SAF SIVK	1000400	90	10/175/225/M22x1.5	19.5"	
S9-4218	•	0		9	420 x 180	SAF SNK	TDB0381	90	10/280/335/M22x1.5	20"/22.5"	
Z9-4218			•	9	420 x 180	SAF SNK	TDB0483	90	10/280/335/M22x1.5	20"/22.5"	
S11-4220S10	•	0		11	420 x 200	SAF SNK	TDB0455	100	10/280/335/M22x1.5	20"/22.5"	
Z11-4220S10			•	11	420 x 200	SAF SNK	TDB0455	100	10/280/335/M22x1.5	20"/22.5"	
S12-4220S10	•	0		12	420 x 200	SAF SNK	TDB0455	100	10/280/335/M22x1.5	20"/22.5"	
Z12-4220S10			•	12	420 x 200	SAF SNK	TDB0455	100	10/280/335/M22x1.5	20"/22.5"	

^{*}You will find the brake test reports at: www.safholland.com - Sales - Test Reports

ALL MODUL SERIES AT A GLANCE

ALL MODUL SERIES AT A GLANCE													
Air spring typeIdentifier	Model series	Features	Tra	iling	arm	varia	ants	Nom- inal	2618V 29	2918V 27	2923V 31	2926V 30	3138 not
DiameterTotal suspension travel			100 x 48	100 x 52	100 x 43/43	100 x 60	100 x 54/54	height range	300	2919V* 42 350	2924V* 41 350	2927V* 47 350	available 390
500 385	U	Trailing arm under the axle	•	•	•			170 to 380	180 d	180 C	200 C	260 c	
500 385	M	Cranked trailing arm over the axle	•	•	•			340 to 530	180 d	180 C	200 C	260 C	
500 385	MT	Cranked trailing arm over the axle		•				250 to 410	180 d	180 C	200 c		
500 385	0	Trailing arm over the axle	•	•	•			400 to 600	180 d	180 C	200 C	260 C	
500 340	EO	Trailing arm over the axle	•	•	•			390 to 540	190 b	190 a	220 a		
625	HU	Trailing arm under the axle, extended arm tolerance				•	•	220 to 315			260	300	
675 315	AR 421	Trailing arm under the axle, extended arm tolerance					•	250 to 500				310	
All dimensions in mm	AR 421H	Trailing arm under the axle, extended arm tolerance					•	380 to 480					420 with 9 t 400 with 10 t

All dimensions in mm


^{*}Technical combination options for all air spring diameter 350 mm with composite piston on request You will find the Design Manual SAF MODUL at: www.safholland.com - Downloads - Literature - Design Manual

a = 04 425 0099 02	b = 04 425 0107 02	c = 04 425 0114 02	d = 04 425 0133 02	Axle load pressure gauge with specifications in [kg]

WHEEL END UNIT DRUM BRAKE

SAF hub unit

The SAF hub unit is a compact unit of the hub and the bearing. It is fully factory-adjusted and encapsulated. The SAF hub unit is maintenance-free.



Corrosion protection

Targeted long-term corrosion protection on the hub, hub caps and screw connections, wheel bolts and nuts.

DRUM BRAKE WELL THOUGHT-OUT AND SOPHISTICATED MECHANICS

What counts is the quality: Regardless of whether you want to equip the SAF MODUL suspension system with a drum brake or disc brake – what you always get is the safety of prime quality.

This is why SAF-HOLLAND has been working closely and exclusively with recognised and internationally successful supply partners. This ensures that with SAF-HOLLAND you not only drive a particularly economic air suspension system but a comfortingly safe one, to boot.



Inner S-camshaft compact bearing

Outer S-camshaft compact bearing

S-camshaft compact bearing

As a pre-assembled unit with no individual parts – and thanks to its compact dimensions – the S-camshaft compact bearing can be replaced easily and quickly at any time. The bearing comes with permanent corrosion protection, merely requiring lubrication at regular intervals. You save on time, money – and weight.

SAF brake pads

SAF brake pads are asymmetrically shaped by computer modelling and are subject to strict production control on an ongoing basis. Special material mixes and the unique form are convincing arguments in actual practice due to their long service life and best possible safety. SAF-HOLLAND quality pays off: If the pads must be replaced, the use of SAF-HOLLAND original parts is highly recommended.



Fewer parts

The SAF drum brake saves space in storage and considerably reduces the effort involved in maintenance and repair.



more eve

The brake shoes on the SAF axle are mounted around a spherical head. Thanks to their unique geometry, the shoes can move in all directions, distributing the force more evenly across the pads, which therefore can be used much longer.



Precise cam roller guide

The precision-machined S-cams precisely control the movement of the brake shoes and the contact pressure to guarantee optimum braking.




Replacing brake shoes in seconds

For the SAF axle, all you need is a screwdriver and a steady hand – thus replacing the brake shoes is ingeniously simple and done in a matter of seconds.



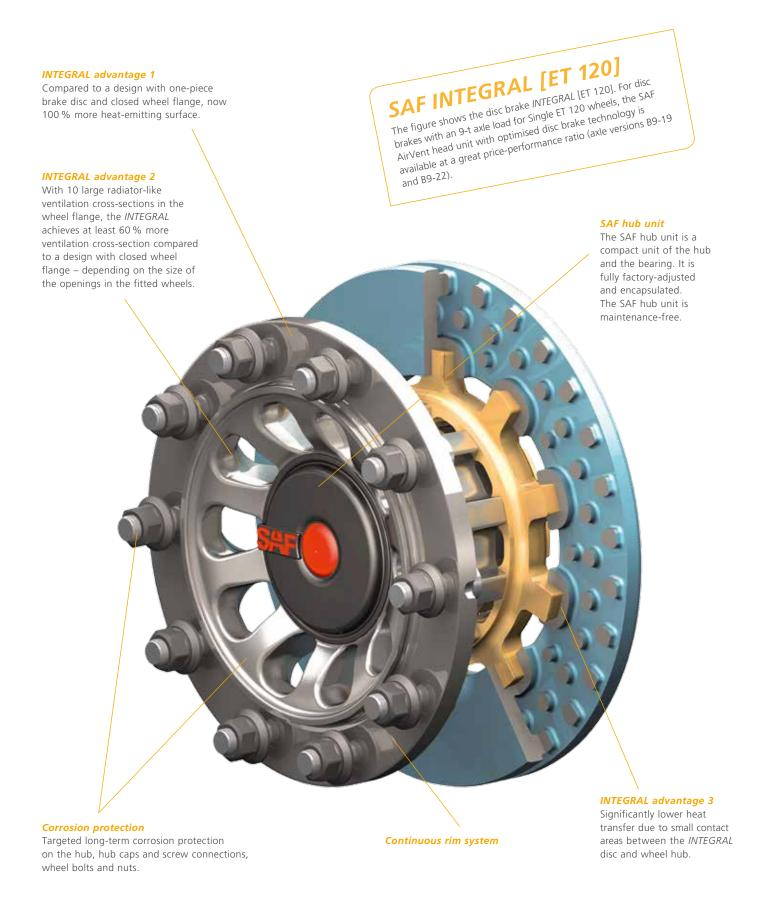
Finish-ground contoured brake lining Machining is not necessary even after repair. After the very first drum rotation, you can rely again on the full braking

power of your SAF axle.



10 11

WHEEL END UNIT DISC BRAKE



DISC BRAKE TARGETED AND INNOVATIVE INTEGRAL TECHNOLOGY

Unique in the world for use in disc-brake trailers – SAF *INTEGRAL*DISC.

Disc brakes technology has stood the test in the commercial vehicle segment. As a pioneer in this field, SAF-HOLLAND has systematically and consistently developed its advantages for actual practical use: The patented *INTEGRAL* TECHNOLOGY from SAF-HOLLAND is unique in the industry, safe and at the same time economic.

SAF-HOLLAND PATENT

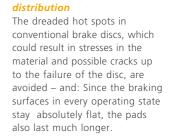


THE SOLUTION:
INTEGRAL TECHNOLOGY

The INTEGRAL disc is cast onto a splined high-tensile adapter ring and bolted to the wheel hub as a unit. The connection between the adapter ring and the brake disc has absolutely no play – without the two parts being fused together. This is the advantage: By composite casting of disc and adapter, the disc can expand radially and contract again during cooling down.



Optimum temperature





13

RECOMMENDATIONS FOR SAF MODUL

ZONE A: Europe with New Zealand

APPLICATION [axle load in t up to 105 km/h]	container, tanker, silo	walking floor	curtain, box, cooler, platform, lafette	tipper, wood	low-loader
INTRA [9]	S	_	S	_	-
INTRA CD [9]	0	S	0	S	-
MODUL [9]	0	0	0	0	S
MODUL [10-14]	S	S	S	S	S

ZONE B: Turkey

APPLICATION [axle load in t up to 105 km/h]	container, tanker, silo	walking floor	curtain, box, cooler, platform, lafette	tipper, wood	low-loader
INTRA [9]	_	_	S	_	-
INTRA CD [9]	S	S	0	-	-
MODUL [9]	0	0	0	S	S
MODUL [10-14]	S	S	S	S	S

ZONE C: Russia incl. Ural

APPLICATION [axle load in t up to 105 km/h]	container, tanker, silo	walking floor	curtain, box, cooler, platform, lafette	tipper, wood	low-loader
INTRA CD [9]	S	S	S	-	-
MODUL [9]	0	О	0	S	S
MODUL [10-14]	S	S	S	S	S

ZONE D: Iran and South Africa

APPLICATION [axle load in t up to 105 km/h]	container, tanker, silo	walking floor	curtain, box, cooler, platform, lafette	tipper, wood	low-loader
INTRA [9]	0	_	0	_	-
INTRA CD [9]	S	S	S	0*	-
MODUL [9]	0	0	0	S	S
MODUL [10-14]	S	S	S	S	S

ZONE E: Middle East and Africa

APPLICATION [axle load in t up to 105 km/h]	container, tanker, silo	walking floor	curtain, box, cooler, platform, lafette	tipper, wood	low-loader
INTRA CD [9]	S	S	S	_	_
MODUL [9]	0	0	0	S	S
MODUL [10-14]	S	S	S	S	S

 $S = \text{standard } / O = \text{optional } / O^* = \text{not for side tippers}$

Detailed information about SAF INTRA could be found in the accompanying brochure.

For selecting a suspension system that is optimal for your application, please ask your SAF-HOLLAND representative or your vehicle manufacturer.

OPTIONS FOR THE AIR SUSPENSIONS





SAF TWO-SIDE AND ROCKER LIFT

- customised solution for each and every purpose
- very simple retrofit
- optional axle lift variants available on request

SAF CROSS MEMBER

- allows for a constant spacing between longitudinal chassis members even with the combination of rigid and steering axles



SAF ADJUSTABLE HANGER BRACKET

- considerable simplification of the wheel alignment
- drain hole for frame dip coating
- also available in stainless steel
- bolt-on versions available



SAF ALUMINIUM HANGER BRACKET

- for vehicles with aluminium frame

OPTIONS FOR THE AXLES





SAF ABS SENSING

- exciter ring and sensor holder (as standard/pre-assembled)
- can be activated using simple and reliable plug connections

SAF HUBODOMETER

- measures the exact mileage of trailers
- simple retrofit
- quick and reliable mounting



SAF SLACK ADJUSTER

- automatically adjusted
- robust, stable and low-maintenance
- simple, reliable and rapid installation
- range of installation positions due to flexible control arm



SAF BRAKE CHAMBERS

- complete surface coating
- high-quality internal components
- fully integrated air connections



SAF WEAR SENSOR PADS

- simple retrofit
- can be connected to the Trailer EBS or to a separate control and display unit

Also available:

- axles with 7 t axle load
- axles with 13-14 t axle load
- friction-steered axles
- axles for forced steering



SAF TIRE PILOT

- tyre-inflating system for trailers and semi-trailers

SHOULD YOU HAVE ANY
QUESTIONS ABOUT
TECHNICAL COMBINATION
OPTIONS, PLEASE CONTACT
YOUR SAF-HOLLAND
REPRESENTATIVE OR YOUR
VEHICLE MANUFACTURER.



TRAILER AXLES AND SUSPENSION SYSTEMS



COUPLING AND LIFTING TECHNOLOGIES



SUSPENSIONS FOR TRUCKS AND BUSES



SUSPENSIONS AND COMPONENTS FOR COMMERCIAL VEHICLES



BUS AIR SUSPENSIONS SYSTEMS



COUPLING AND LIFTING TECHNOLOGIES



TRAILER AXLES AND SUSPENSIONS SYSTEMS

safholland.com